Go Fish!



Directions: Print and cut out cards.


Optional: Print on cardstock and laminate.


Players: 2-3


How to Play: Each player gets 4 cards. Each player takes a turn to ask another player for a specific card to make a pair. If the player doesn't have the card, they say, "Go Fish!" to draw from the deck.


Hard/Soft C Level 1


Hard g /g/ is made when "G" is followed by any other letter or sound. Soft g /j/ is made when "G" is followed by a E, I, or Y.














Go Fish!





Optional Extension:


- Sort words by sound into the appropriate category.
- Play memory.
- Play war (first one to read their card wins both cards).


Hard/Soft C Level 1


Hard g /g/ is made when "G" is followed by any other letter or sound. Soft g /j/ is made when "G" is followed by a E, I, or Y.














Go Fish!



Hard/Soft C Level 1

Hard g /g/ is made when "G" is followed by any other letter or sound. Soft g /j/ is made when "G" is followed by a E, I, or Y.

cent



ceut

race



race

cell



CG

cup



cnb